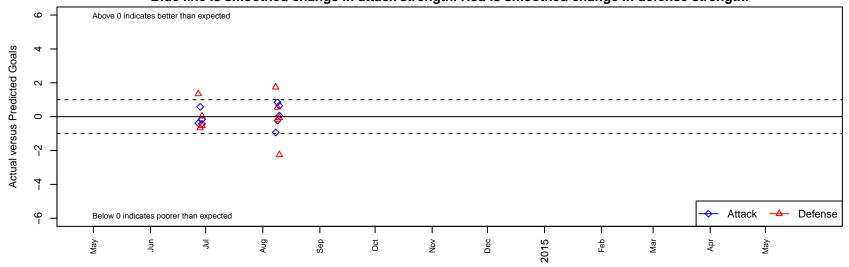
## **Ridgeview HS Ravens B95**

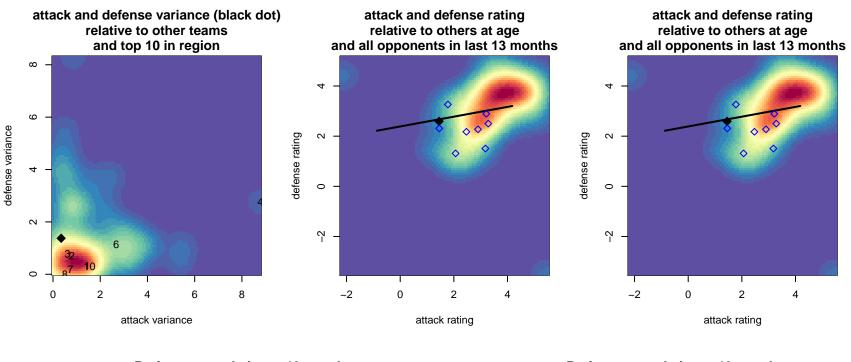
, OR B95 total strength=1383 attack=4.26 defense=13.36 alt names used: Ridgeview HS Ravens FC B95 Ridgeview HS Ravens FC B96 Venues played: 2014 Capital Cup BU16–19 HS Silver 2014 Mt Hood Challenge U17–19

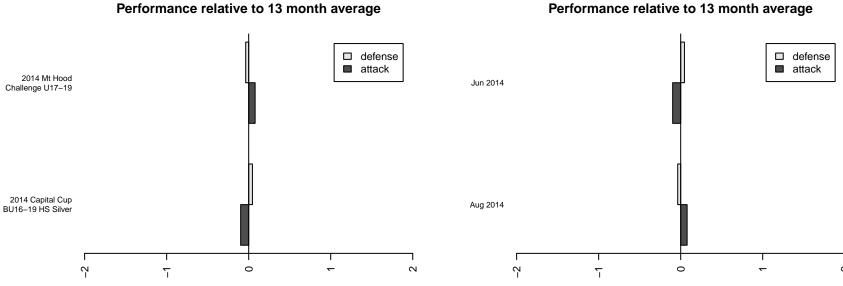
Ridgeview HS Ravens B95

Dots are actual minus expected GF (blue circles) and GA (red triangles).

Blue line is smoothed change in attack strength. Red is smoothed change in defense strength.

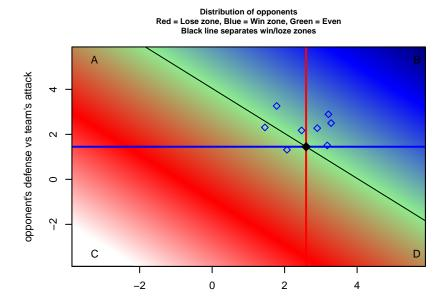






average number of goals per game relative to expected

average number of goals per game relative to expected



opponent's attack vs team's defense olot. A=Neither has attack advantage, B=Opponent has both attack and defense advantage, C=Opponent has both attack and defense disadvantage, D=Both have

date	home		away		venue	pred.home	pred.away
2014-08-10	Roosevelt HS B96	2	Ridgeview HS Ravens B95	1	2014 Mt Hood Challenge U17-19	1.94	0.35
2014-08-10	HSC Red Bulls B98	4	Ridgeview HS Ravens B95	1	2014 Mt Hood Challenge U17-19	1.74	0.93
2014-08-09	Ridgeview HS Ravens B95	0	Mukilteo Altrec FC B96	2	2014 Mt Hood Challenge U17-19	0.24	1.84
2014-08-09	Ridgeview HS Ravens B95	2	NK Adrenaline B98	0	2014 Mt Hood Challenge U17-19	1.16	0.55
2014-08-08	HSC Red Bulls B98	0	Ridgeview HS Ravens B95	0	2014 Mt Hood Challenge U17-19	1.74	0.93
2014-06-29	Capital FC Timbers Black Cosmos B96	1	Ridgeview HS Ravens B95	0	2014 Capital Cup BU16–19 HS Silver	1.03	0.43
2014-06-29	Ridgeview HS Ravens B95	0	BUSC Henley B95	1	2014 Capital Cup BU16–19 HS Silver	0.16	0.47
2014-06-28	Ridgeview HS Ravens B95	1	Santos FC International Jrs B98	1	2014 Capital Cup BU16–19 HS Silver	0.42	0.34
2014-06-27	Ridgeview HS Ravens B95	0	WAFC Scorpions B98	0	2014 Capital Cup BU16–19 HS Silver	0.39	1.35